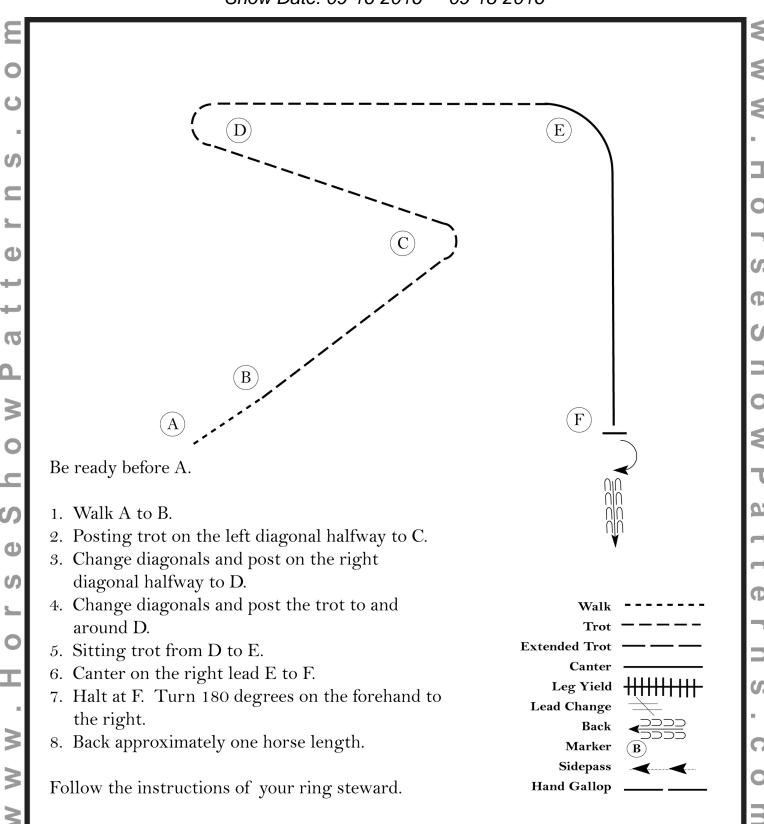
Hunt Seat Equitation (Novice Youth, Novice Amateur)

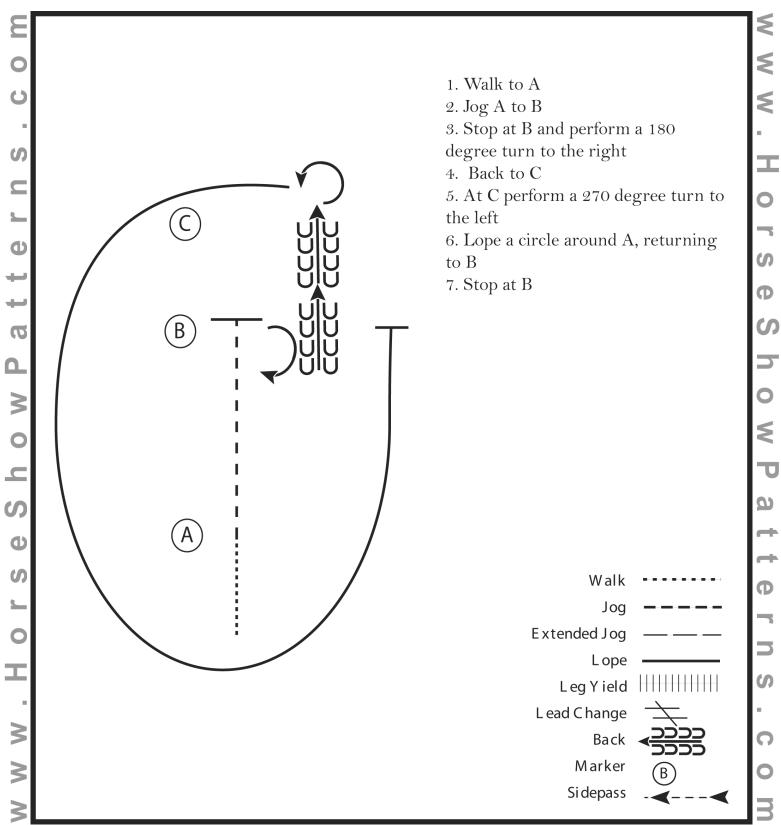
Show Date: 09-16-2016 - 09-18-2016



[HSE/2-64]

Western Horsemanship (Novice Youth, Novice Amateur)

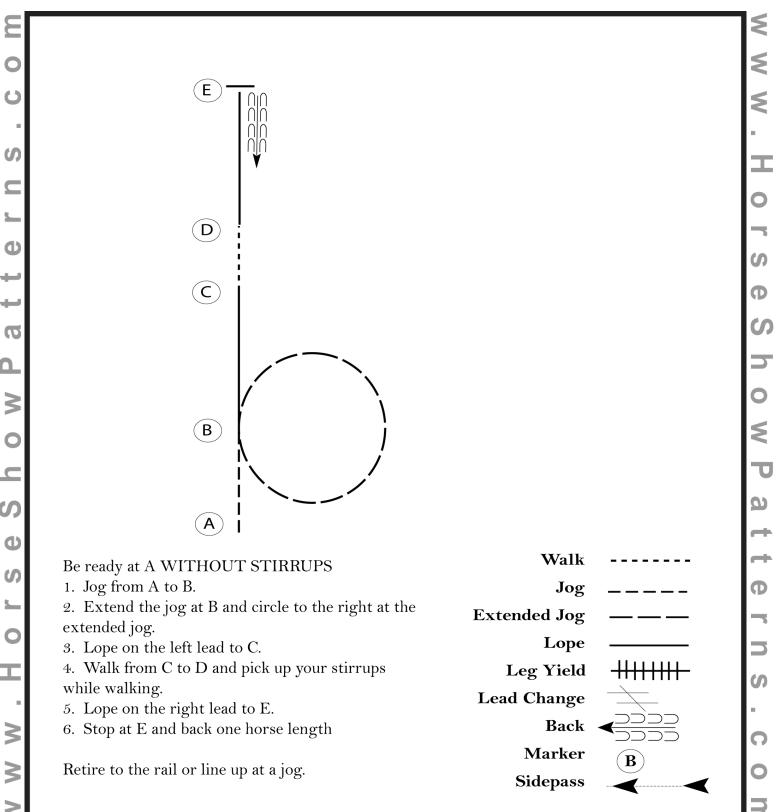
Show Date: 09-16-2016 - 09-18-2016



[WH/2-14]

Western Horsemanship (Youth, Amateur)

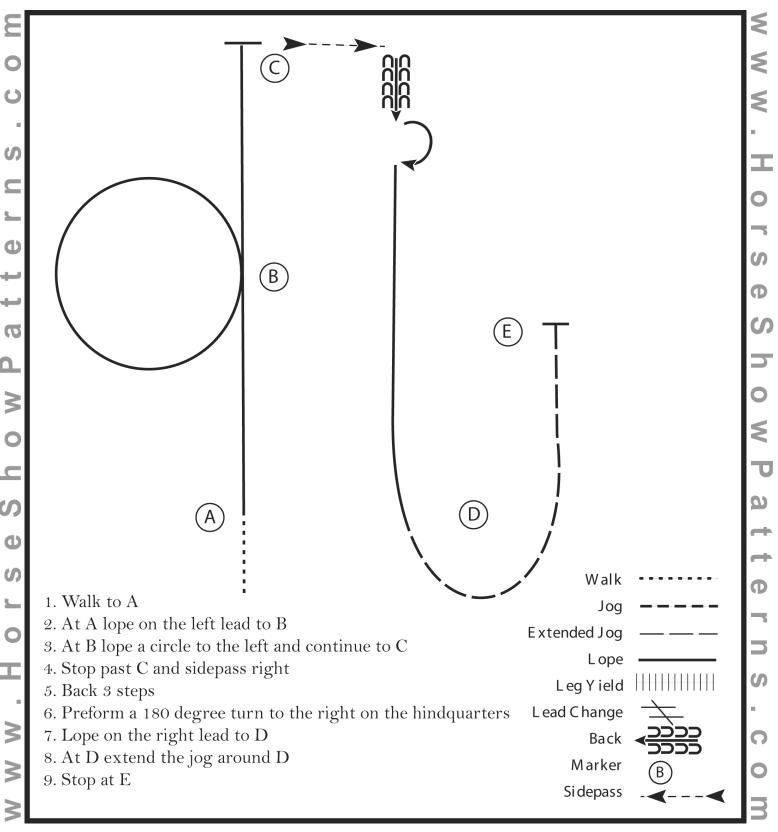
Show Date: 09-16-2016 - 09-18-2016



[WH/3-21]

Western Horsemanship (Jackpot)

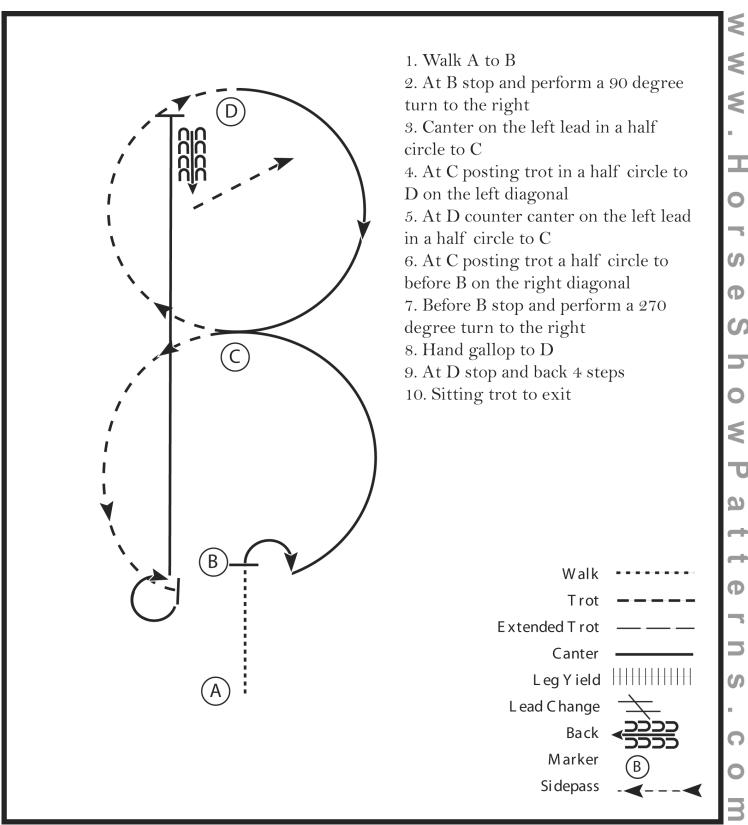
Show Date: 09-16-2016 - 09-18-2016



[WH/3-26]

Hunt Seat Equitation (Youth, Amateur)

Show Date: 09-16-2016 - 09-18-2016



Ф

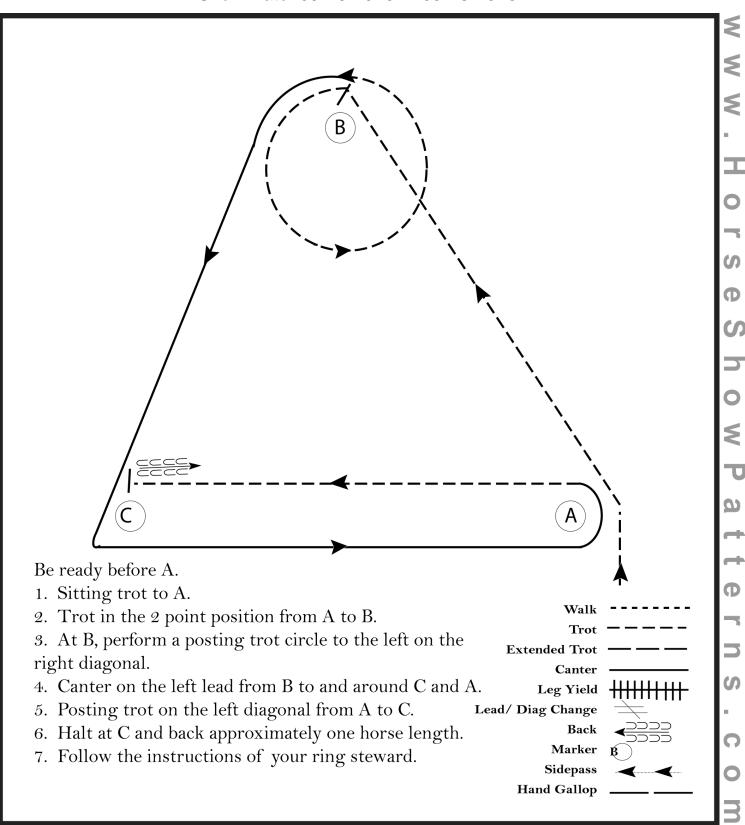
ShowP

Ф

[HSE/3-16]

Hunt Seat Equitation (Jackpot)

Show Date: 09-16-2016 - 09-18-2016



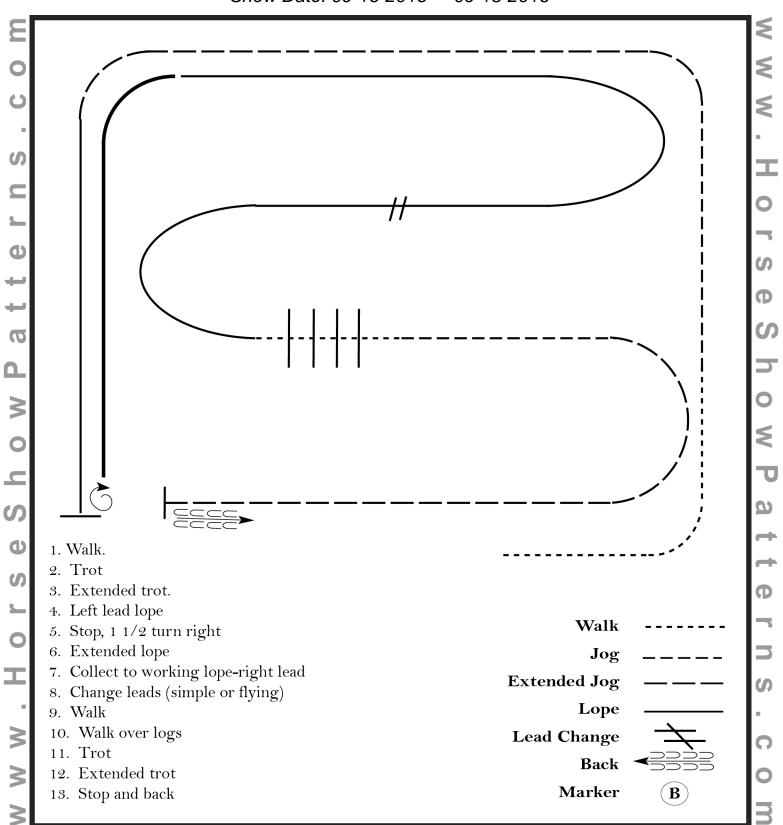
Ф

S

[HSE/3-54]

Ranch Riding (Novice Youth, Novice Amateur, Green)

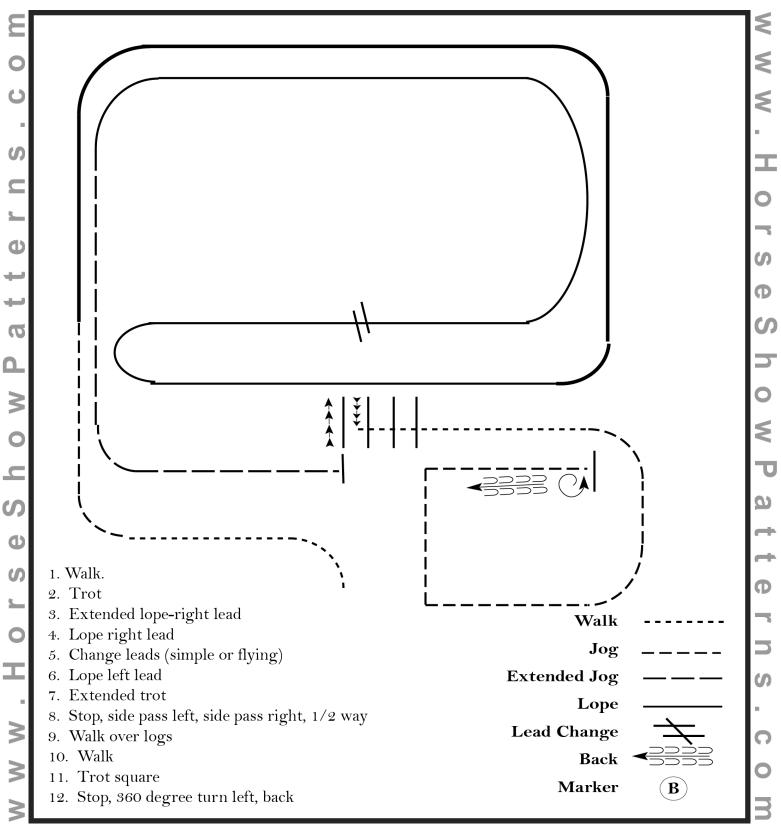
Show Date: 09-16-2016 - 09-18-2016



[RR/2]

Ranch Riding (Youth, Amateur, Open)

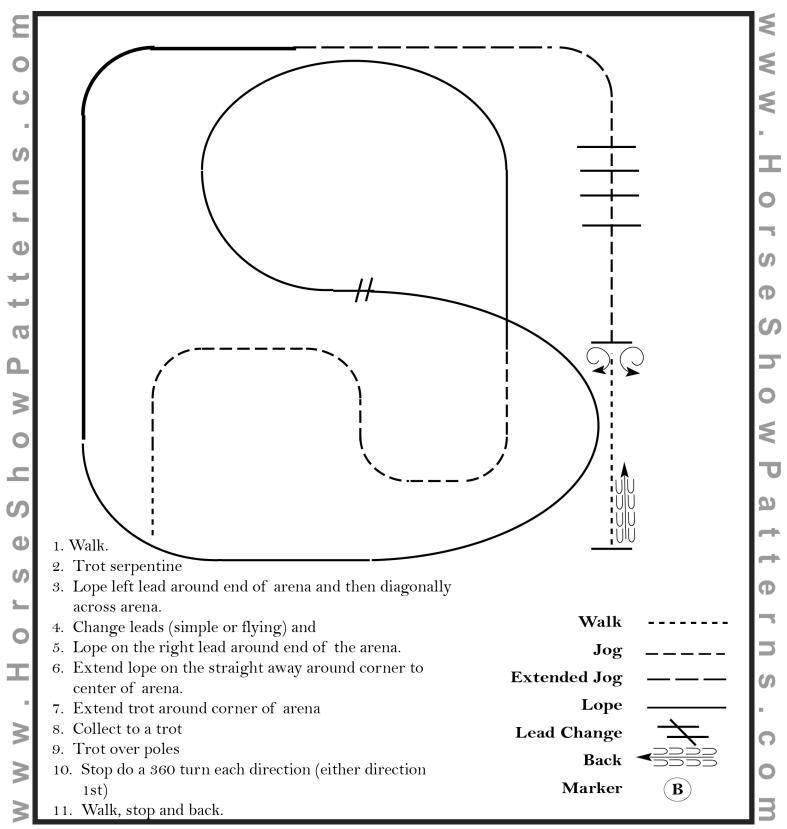
Show Date: 09-16-2016 - 09-18-2016



[RR/5]

Ranch Riding (Jackpot)

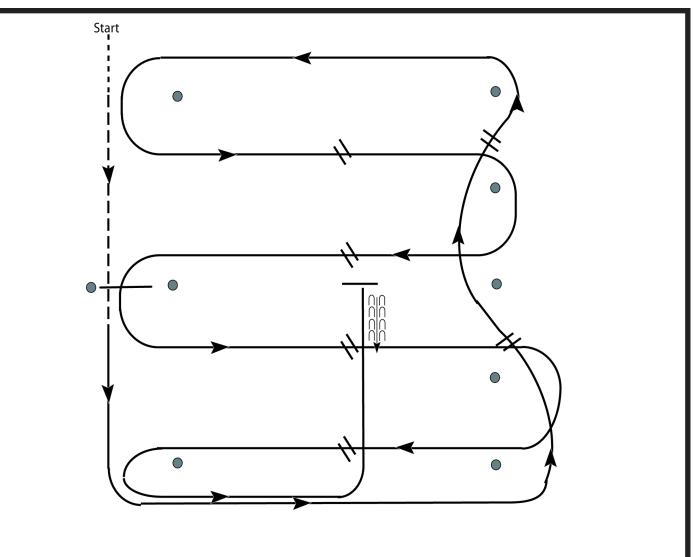
Show Date: 09-16-2016 - 09-18-2016



[RR/4]

Western Riding (Novice Youth, Novice Amateur, Green)

Show Date: 09-16-2016 - 09-18-2016



- 1. Walk at least 15' & jog over log.
- 2. Transition to left lead and lope around end.
- 3. First line change.

erns

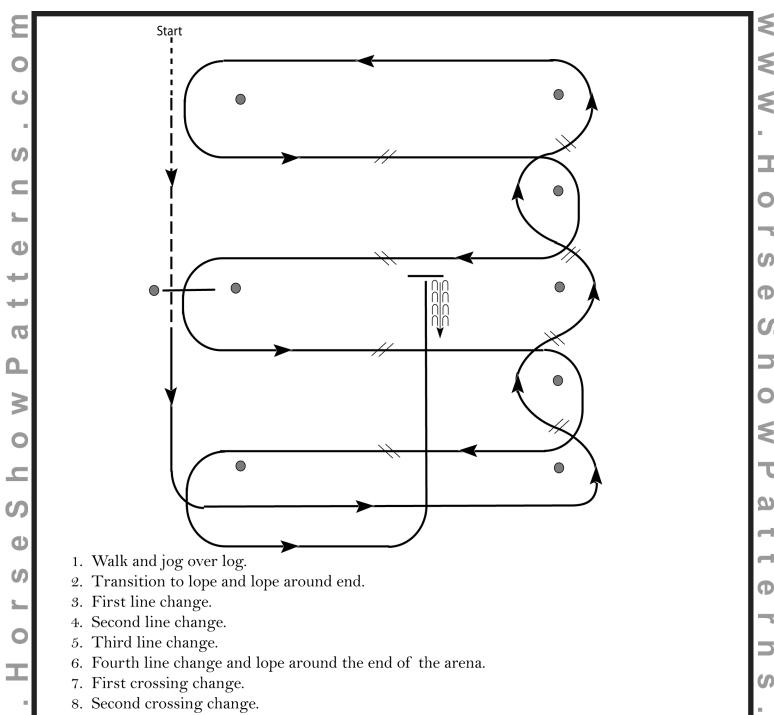
seShowPatt

- 4. Second line change. Lope around end of arena
- 5. First crossing change.
- 6. Second crossing change.
- 7. Lope over log.
- 8. Third crossing change.
- 9. Fourth crossing change.
- 10. Lope up the center, stop and back.

[WR/GP-1]

Western Riding (Youth, Amateur, Open)

Show Date: 09-16-2016 - 09-18-2016



[WR/OP-1]

Pattern Provided by: NQHA

9. Lope over log.

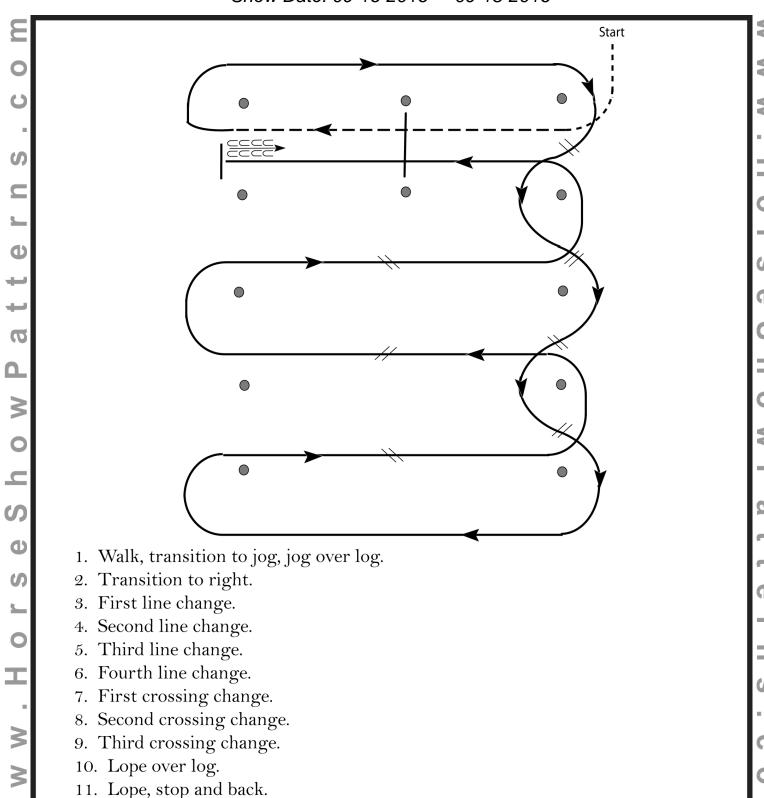
10. Third crossing change.11. Fourth crossing change.

12. Lope up the center, stop and back.

Western Riding (Jackpot)

Show Date: 09-16-2016 - 09-18-2016

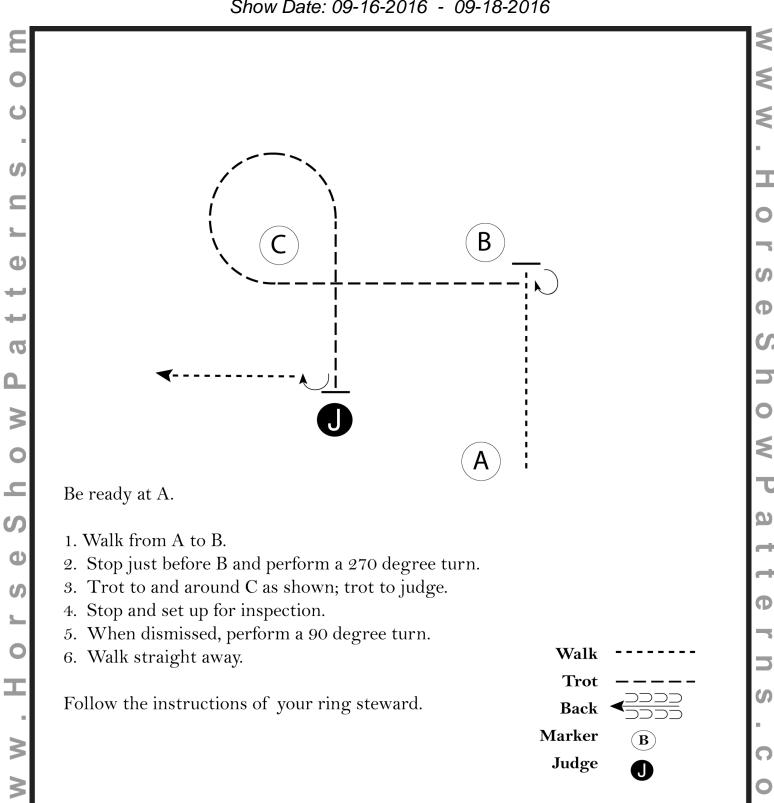
erns.



[WR/OP-4]

Showmanship At Halter (Novice Youth, Novice Amateur)

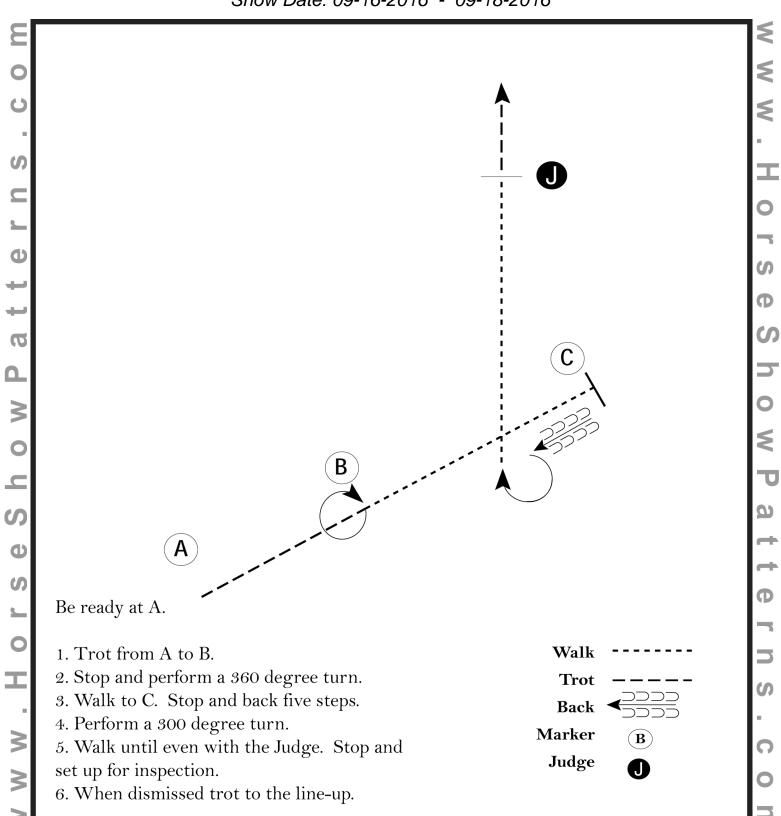
Show Date: 09-16-2016 - 09-18-2016



[S/2-54]

Showmanship At Halter (Youth, Amateur)

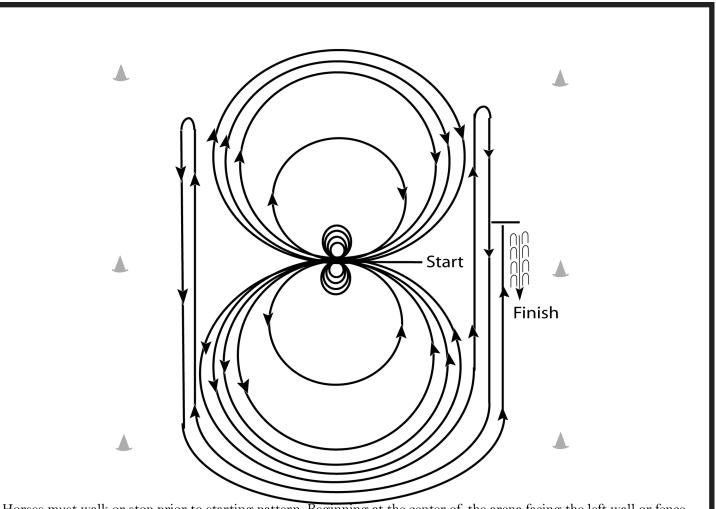
Show Date: 09-16-2016 - 09-18-2016



[S/3-10]

Reining (Novice Youth, Novice Amateur, Junior Open, Futurity)

Show Date: 09-16-2016 - 09-18-2016



Horses must walk or stop prior to starting pattern. Beginning at the center of the arena facing the left wall or fence.

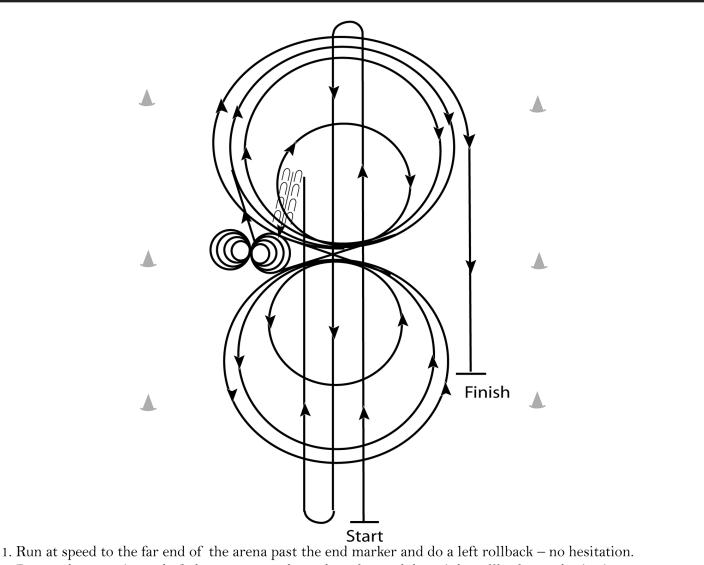
- 1. Beginning on the left lead, complete three circles to the left: the first two circles large and fast; the third circle small and slow. Stop at the center of the arena.
- 2. Complete four spins to the left. Hesitate.
- 3. Beginning on the right lead, complete three circles to the right: the first two circles large and fast; the third circle small and slow. Stop at the center of the arena.
- 4. Complete four spins to the right. Hesitate.
- 5. Beginning on the left lead, run a large fast circle to the left, change leads at the center of the arena, run a large fast circle to the right, and change leads at the center of the arena.
- 6. Continue around previous circle to the left but do not close this circle. Run up the right side of the arena past the center marker and do a right rollback at least twenty feet (6.09m) from the wall or fence – no hesitation.
- 7. Continue around previous circle but do not close this circle. Run up the left side of the arena past the center marker and do a left rollback at least twenty feet (6.09m) from the wall or fence – no hesitation.
- 8. Continue back around previous circle but do not close this circle. Run up the right side of the arena past the center marker and do a sliding stop at least twenty feet (6.09m) from the wall or fence. Back up at least ten feet (3m). Hesitate to demonstrate completion of the pattern.

Rider may drop bridle to the designated judge.

[R/AQHAP-5]

Reining (Jackpot)

Show Date: 09-16-2016 - 09-18-2016



- 2. Run to the opposite end of the arena past the end marker and do a right rollback no hesitation.
- 3. Run past the center marker and do a sliding stop. Back up to the center of the arena at least ten feet (3m). Hesitate.
- 4. Complete four spins to the right.

seShowPatterns.

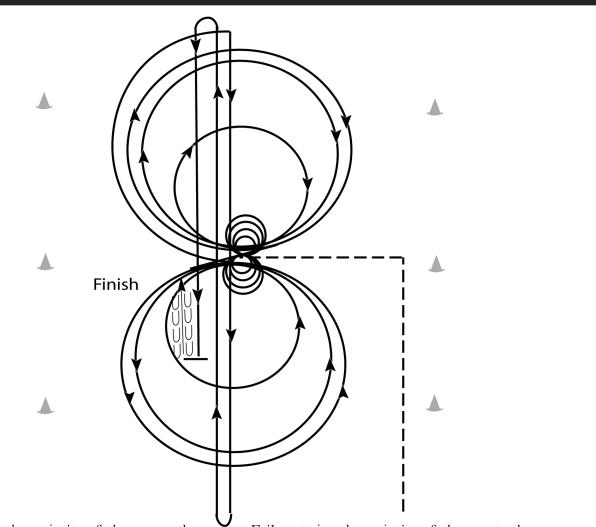
- 5. Complete four and one-quarter spins to the left so that horse is facing left wall or fence. Hesitate.
- 6. Beginning on the right lead, complete three circles to the right: the first two circles large and fast; the third circle small and slow. Change leads at the center of the arena.
- 7. Complete three circles to the left: the first two circles large and fast; the third circle small and slow. Change leads at the center of the arena.
- 8. Begin a large fast circle to the right but do not close this circle. Run straight down the right side of the arena past the center marker and do a sliding stop at least twenty feet (6.09m) from the wall or fence. Hesitate to demonstrate completion of the pattern.

Rider may drop bridle to the designated judge.

[R/AQHAP-7]

Reining (Youth, Amateur, Maturity)

Show Date: 09-16-2016 - 09-18-2016



Horses must jog the majority of the way to the center. Failure to jog the majority of the way to the center will result in a 0 for failure to complete the pattern as written. Horses must wal or stop prior to starting pattern. Begin at the center of the arena facing the left wall or fence.

1. Complete four spins to the left. Hesitate.

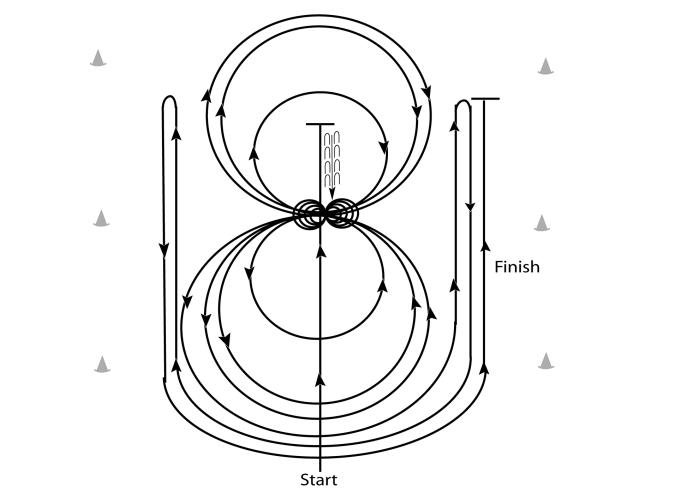
Ð

- 2. Complete four spins to the right. Hesitate.
- 3. Beginning on the right lead, complete three circles to the right; the first small and slow; the next two circles large and fast. Change leads at the center of the arena.
- 4. Complete three circles to the left; the first small and slow; the next two circles large and fast. Change leads at the center of the arena.
- 5. Begin a large circle to the right, but do not close this circle. Run down the center of the arena past the end marker and do a right rollback - no hesitation. C
- 6. Run up the middle to the opposite end of the arena past the end marker and do a left rollback no hesitation.
- 7. Run past the center marker and do a sliding stop. Back up to the center of the arena or at least 10 feet (3m). Hesitate to demonstrate completion of pattern.

[R/AQHAP-11]

Reining (Senior Open)

Show Date: 09-16-2016 - 09-18-2016



- 1. Run past the center marker and do a sliding stop. Back up to the center of the arena or at least ten feet (3m). Hesitate.
- 2. Complete four spins to the right.

erns

seShowPatt

- 3. Complete four and one-quarter spins to the left so that horse is facing the left wall or fence. Hesitate.
- 4. Beginning on the left lead, complete three circles to the left: the first circle small and slow; the next two circles large and fast. Change leads at the center of the arena.
- 5. Complete three circles to the right: the first circle small and slow; the next two circles large and fast. Change leads at the center of the arena.
- 6. Begin a large fast circle to the left but do not close this circle. Run up the right side of the arena past the center marker and do a right rollback at least twenty feet (6.09m) from the wall or fence – no hesitation.
- 7. Continue back around the previous circle but do not close this circle. Run up the left side of the arena past the center marker and do a left rollback at least twenty feet (6.09m) from the wall or fence – no hesitation.
- 8. Continue back around previous circle but do not close this circle. Run up right side of the arena past the center marker and do a sliding stop at least twenty feet (6.09m) from the wall or fence. Hesitate to demonstrate completion of the pattern.

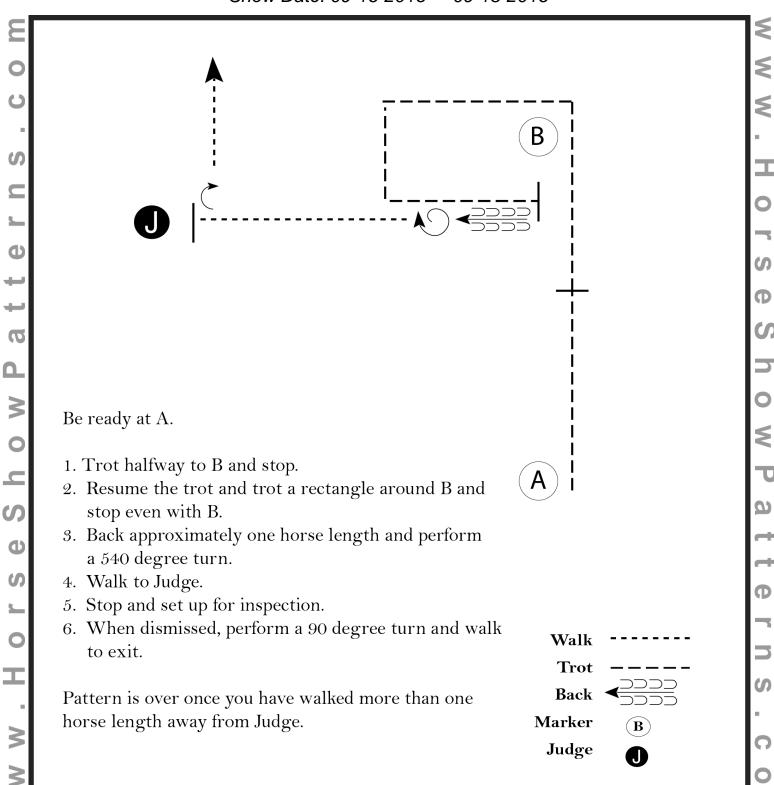
Rider may drop bridle to the designated judge.

[R/AQHAP-9]

Showmanship At Halter (Jackpot)

Show Date: 09-16-2016 - 09-18-2016

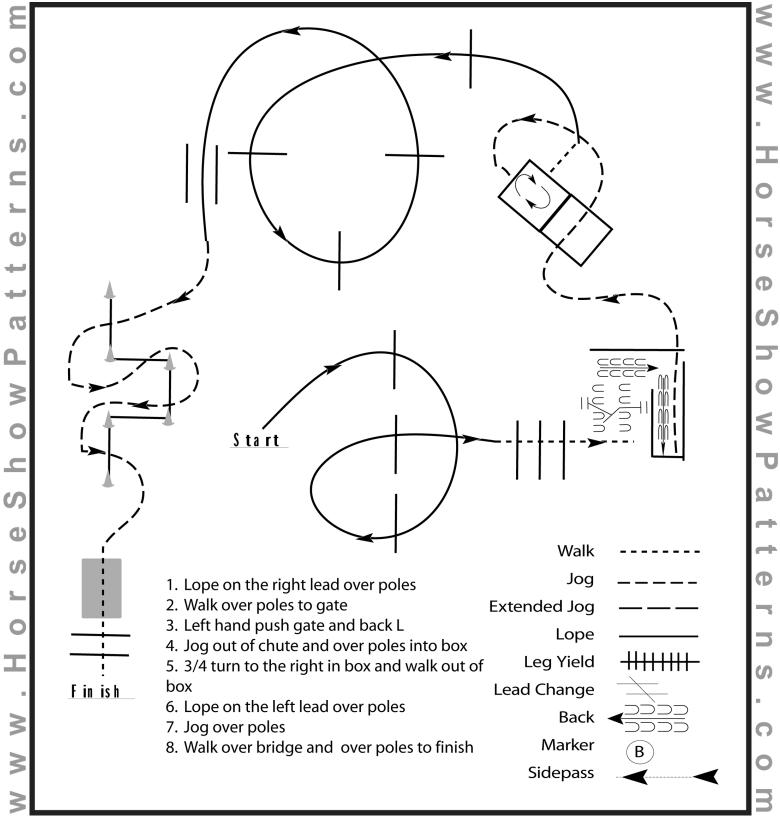
erns.



[S/3-95]

Trail (Novice Youth, Novice Amateur, Green, Futurity)

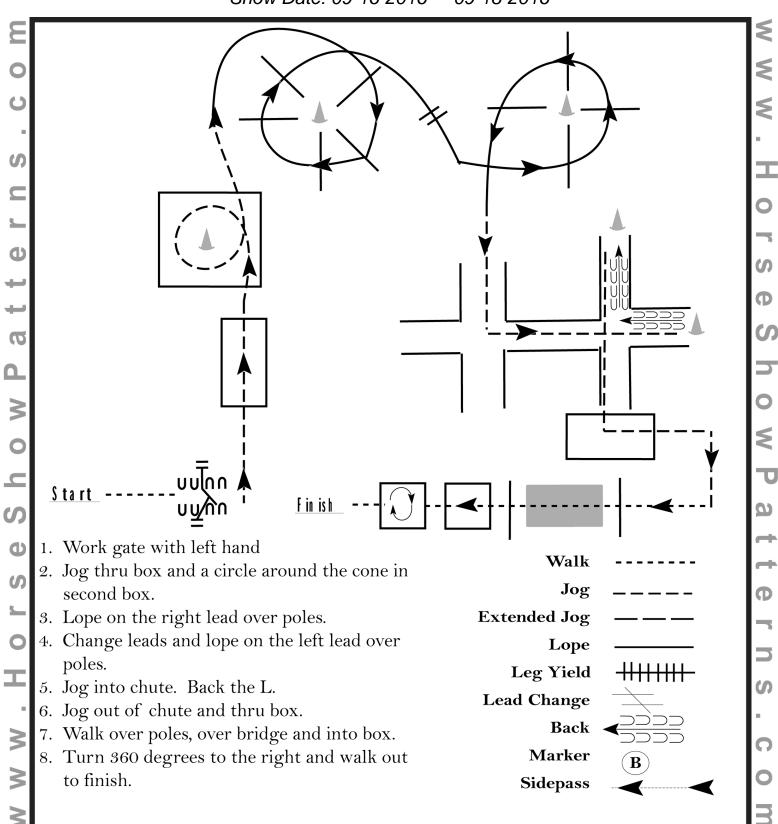
Show Date: 09-16-2016 - 09-18-2016



[T/2-13]

Trail (Youth, Amateur, Open, Maturity)

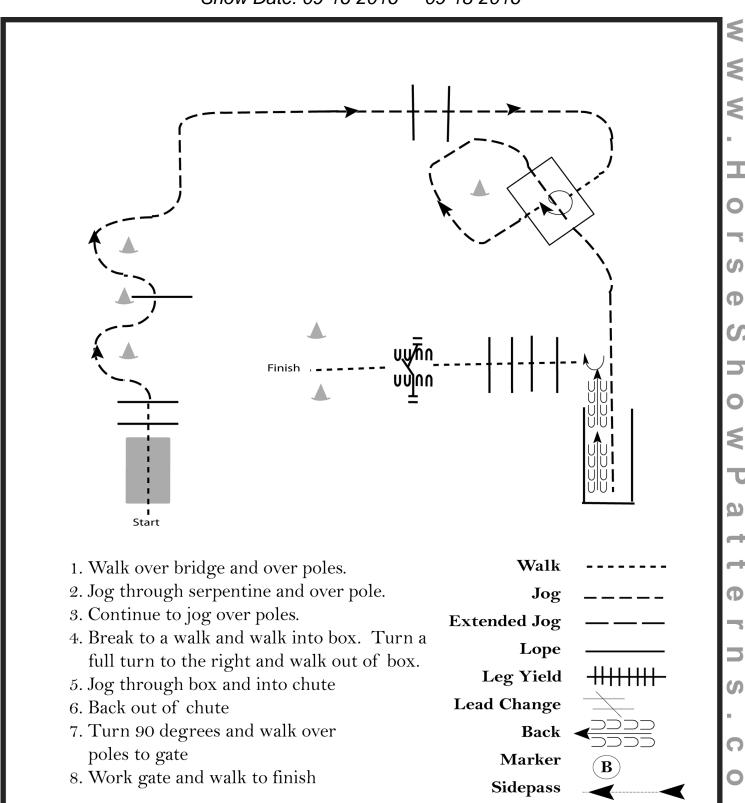
Show Date: 09-16-2016 - 09-18-2016



[T/3-33]

In Hand Trail (Futurity, Jackpot)

Show Date: 09-16-2016 - 09-18-2016



Ф

Ф

[T/1-6]